# FINAL MINUTES Milk Commission Meeting Held June 16, 2016

Minutes of the meeting of the Milk Commission, held at the Virginia Department of Forestry located at 900 Natural Resource Drive, Charlottesville, VA 22903.

## THE COMMISSION:

PRESENT: Kenneth Smith, Chairperson; John Swanson, Commissioner; Patrick Crawford, Commissioner; Bruce E. Mayer; Commissioner; Crafton Wilkes, Administrator; Jessica Roberts, Auditor II.

Absent:

Gerald Heatwole, Commissioner; Kate Blair Farmer, Commissioner; Robb Watters, Commissioner;

Board members called the meeting to order at 1:30 P.M.

Kenneth Smith asked for a motion to accept the minutes from the previous two meetings. Crafton Wilkes reminded the board that the minutes for the last two meetings were tabled due to personnel issues in the office, which delayed the completion of the final minutes. The minutes from the December 2015 and February 2016 meetings were passed around to board members for review. On the motion to approve the December 2015 minutes as presented, John Swanson so moved and Bruce E. Mayer seconded the motion. On the motion to approve the February 2016 minutes as presented, John Swanson so moved and Bruce E. Mayer seconded the motion.

The Administrator gave a review of Class I and Class II sales and production. There was a brief discussion on the effect of feed prices being up, as well as the current milk supply in China and its effect on the dairy industry in the United States.

The Administrator presented a request for a distributor license for the online retailer Jet.com. As the popularity of online retailers selling milk in the state of Virginia is becoming more apparent, members discussed the consequences of licensing these companies as a distributor rather than a retailer. Concerns included the Commission's ability to accurately track fluid milk sales from such retailers, the amount of sensitive information that the Commission could potentially be privy to, and the need to revise the regulations to include an additional license category. The current applicant has agreed to comply with the Rules and Regulations of the Commission, and report Virginia milk sales to the commission through a monthly report. Through a motion so moved by Bruce E. Mayer and seconded by Patrick Crawford, the board denied the application, keeping jet.com as a retailer and not a distributor.

The meeting opened for public comment. There was no public comment.

<u>License</u> Number	License Type	<u>Distributor</u>	Company Representative	Market	Approve/Deny
	NPGD	Jet.com	Stephanie Brensilver	All	Deny

State Milk Commission Final Minutes: June 16, 2016

# Commonwealth of Virginia Virginia State Milk Commission Crafton O. Wilkes, Administrator www.vdacs.virginia.gov/food-state-milk-commission

VIRGINIA DEPARTMENT OF AGRICULTURE AND CONSUMER SERVICES 102 Governor Street Suite 205 Richmond, VA 23219 Tel: 804-786-2013 Fax: 804-371-8700

June 2016

## Announcement of Producer Class I Price at 3.5% Butterfat

	APR 2016	MAY 2016	JUN 2016
Eastern Market			
Established Price	\$8.26	\$8.26	\$8.26
Add Adjustment (per §2VAC15-20-81)	\$11.58	\$11.53	\$10.98
Eastern Market Class I Price (per cwt)	\$19.84	\$19.79	\$19.24
Eastern Market Skim Price (per cwt)	12.3195	12.2195	11.4095
Eastern Market Butterfat Price (per lb)	2.2716	2.2865	2.3518
Western Market			
Established Price	\$7.96	\$7.96	\$7.96
Add Adjustment (per §2VAC15-20-81)	\$11.68	\$11.63	\$11.08
Western Market Class I Price (per cwt)	\$19.64	\$19.59	\$19.04
Western Market Skim Price (per cwt)	12.1195	12.0195	11.2095
Western Market Butterfat Price (per lb)	2.2696	2.2845	2.3498
Southwestern Market			
Established Price	\$7.76	\$7.76	\$7.76
Add Adjustment (per §2VAC15-20-81)	\$11.10	\$11.06	\$10.51
Southwestern Market Class   Price (per cwt)	\$18.86	\$18.82	\$18.27
Southwestern Market Skim Price (per cwt)	11.3450	11.2450	10.4350
Southwestern Market Butterfat Price (per lb)	2.2619	2.2768	2.3421
Class II Price Announcement Date	MAY 4, 2016	JUN 2, 2016	JUN 29, 2016
Milk Commission Class II Price (per cwt)	\$13.54		
Milk Commission Class II Skim Price (per cwt)	\$5.8900	\$5.7100	\$5.8600
Milk Commission Class II Butterfat Price (per lb)	2.2446		
	222.4	222.2	222.4

 Milk Commission Bi-Monthly Index
 322.4
 322.3
 322.4

 Milk Commission Assessment Rate (per cwt)
 0.03950
 0.03950
 0.03950

 Federal Order Base Class I Price (per cwt)
 \$13.74
 \$13.70
 \$13.14

## June 2016 Highlights

## Next Announcement: Jun. 22, 2016

-The Eastern Market Class I price for June decreased from May by \$0.55 per cwt. The skim price decreased by \$0.81 per cwt, and the butterfat price increased by \$0.07 per lb.


-The Western Market Class I price for June decreased from May by \$0.55 per cwt. The skim price decreased by \$0.81 per cwt, and the butterfat price increased by \$0.07 per lb.

-The Southwestern Market Class I price for June decreased from May by \$0.55 per cwt. The skim price decreased by \$0.81 per cwt, and the butterfat price increased by \$0.07 per lb.

**Current Month** 

\$11.4095

\$2.3518



Class I Component Price Federal Order Eastern Eastern Western Western Southwestern Southwestern Skim (per cwt) Butterfat (per lb) Skim (per cwt) Butterfat (per lb) Skim (per cwt) Butterfat (per lb) Skim (per cwt) \$15.5445 \$3.1658 \$15.3445 \$14.4785 \$3.1561 \$9.4700 12-Month High \$3.1638 \$5.5400 12-Month Low \$11.6395 \$2.0888 \$11.4395 \$2.0868 \$10.6650 \$2.0782 \$12.2240 \$2,4911 \$7.1433 \$13.2303 \$2,5012 \$13.0303 \$2,4992 12-Month Avg.

\$11.2095

– East Skim 🚽 West Skim 🛶 SoWest Skim 🛶 Fed Skim – 🖵 East BF 🛶 West BF – 🗩 SoWest BF

\$2.3498

\$10.4350

\$5.3100

\$2.3421

- Fed BF

Federal Order

\$3.1048

\$2.0281

\$2.4403

\$2.2908

Butterfat (per lb)

Western

Southwestern

Federal Order

\$22.47

\$15.85

 $\mathbf{r}$ 

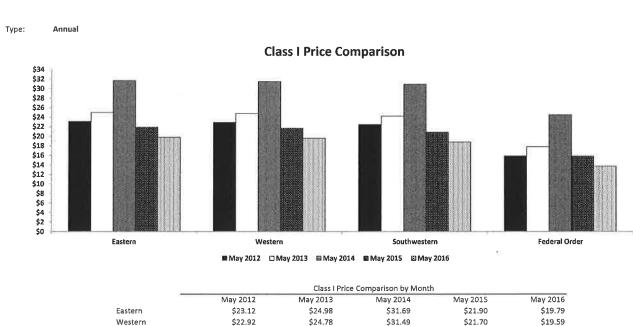
\$18.82

\$13.70

\$20.84

\$15.83

#### Virginia State Milk Commission **Class I Price Dashboard** June 2016



\$24.21

\$17.76

\$30.92

\$24.47

Announced: 6/15/2016

State Milk Commission Final Minutes: June 16, 2016

# Commonwealth of Virginia Virginia State Milk Commission Crafton O. Wilkes, Administrator www.vdacs.virginia.gov/food-state-milk-commission

VIRGINIA DEPARTMENT OF AGRICULTURE AND CONSUMER SERVICES 102 Governor Street Suite 205 Richmond, VA 23219 Tel: 804-786-2013 Fax: 804-371-8700

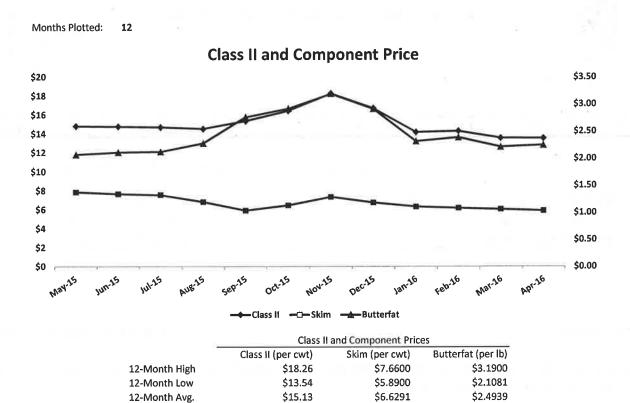
Announcement of Producer Class II Price at 3.5% Butterfat			May 2016
	MAR 2016	APR 2016	MAY 2016
	IVIAR 2010	APR 2010	WIAT 2016
State Milk Commission Class II Price (per cwt)	\$13.57	\$13.54	\$13.53
Class II Skim Price (per cwt)	6.0500	5.8900	5.7100
Class II Butterfat Price (per lb)	2.2098	2.2446	2.2916

## May 2016 Highlights

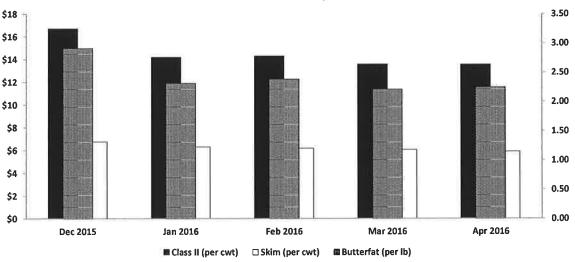
## Next Announcement: Jun. 29, 2016

-The Class II price for May decreased from April by \$0.01 per cwt. The Class II Skim price decreased by \$0.18 per cwt, and the Class II Butterfat price increased by \$0.05 per lb.

#### Virginia State Milk Commission Class II Dashboard May 2016



```
Current Month
Comparison: Monthly
```



\$13.53

**Class II Price Comparison** 

\$5.7100

\$2.2916

#### **Class II and Component Prices** Feb 2016 Mar 2016 Apr 2016 Dec 2015 Jan 2016 \$13.57 \$13.54 \$14.19 \$14.30 Class II (per cwt) \$16.71 \$6.7500 \$6.3100 \$6.1700 \$6.0500 \$5.8900 Skim (per cwt) \$2.2446 \$2.9127 \$2.3132 \$2.3848 \$2.2098 Butterfat (per lb)

#### Virginia State Milk Commission Producer Base Transfers For Commission Approval: June 16, 2016

The Administrator read and considered the following producer base transfer requests and made the required corrections to monthly processor base assignments:

Date Received	Effective Date	Cooperative	Consigned	Action	Transfer	Producer Name	License	Previous	Base	Adjusted	Base
Date Received	Ellective Date	cooperative	consigned	Action	Number	Producer Name	Number	9-Month	3-Month	9-Month	3-Month
February 4, 2016	March 1, 2016	MDVA	Yes	Cancel		Horst Galen S & Wilmer S	004864	27,704	26,042	0	0
February 4, 2016	March 1, 2016	MDVA	Yes	Increase		Gehman Elton P/Grace E	004330	22,033	20,711	49,737	46,753
February 22, 2016	March 1, 2016	MDVA	Yes	Cancel		Diller Nathaniel & Gordon Curtis L	004253	38,991	36,652	0	0
February 22, 2016	March 1, 2016	MDVA	Yes	Increase	10 m	Palmyra Farm LLC	003894	36,319	34,140	75,310	70,792
February 22, 2016	March 1, 2016	MDVA	Yes	Cancel		Harshman A Dennis/Donna L	004767	9,653	9,074	0	0
February 22, 2016	March 1, 2016	MDVA	Yes	Increase		Benedict Amos W, T/A Ben-Akers	003858	22,307	20,969	31,960	30,043
March 7, 2016	March 1, 2016	MDVA	Yes	Cancel	2 2 -0 -	Stoltzfus David F/Annie M	005123	10,389	9,765	0	0
March 7, 2016	March 1, 2016	MDVA	Yes	Issue	8 S 🖱 🛶 8	Stoltzfus Elam B	005265	0	0	10,389	9,765
February 22, 2016	March 1, 2016	MDVA	Yes	Cancel		Koontz Alan R/Trudy L	004753	35,010	32,909	0	0
February 22, 2016	March 1, 2016	MDVA	Yes	Increase	-	Wiles Kenneth E Jr	004112	23,139	21,750	58,149	54,659
March 7, 2016	March 1, 2016	MDVA	Yes	Cancel	100 J 1	Snyder Merle D & Paul R T/A Snyder Creek Farms	004913	21,814	20,505	0	0
March 7, 2016	March 1, 2016	MDVA	Yes	Issue	1.000	Snyder Creek Farm LLC	005266	0	0	21,814	20,505
March 7, 2016	March 1, 2016	MDVA	Yes	Cancel		King Aaron K & Katie S	004853	18,828	17,699	0	0
March 7, 2016	March 1, 2016	MDVA	Yes	Increase	-	Callahan J R SR/Gloria	003678	22,406	21,062	41,234	38,761
March 7, 2016	March 1, 2016	MDVA	Yes	Cancel		Stoltzfoos Isaac F & Barbara B	004953	10,801	10,153	0	0
March 7, 2016	March 1, 2016	MDVA	Yes	Increase		Horst Joel L/Evelyn R	002143	9,290	8,732	20,091	18,885
March 7, 2016	March 1, 2016	MDVA	Yes	Cancel		Bard Richard G/Patti J T/A Lick Hollow Dairy	004263	9,291	8,733	0	0
March 7, 2016	March 1, 2016	MDVA	Yes	Increase		Meck E David/Barbara A	003879	9,539	8,967	18,830	17,700
February 3, 2016	March 1, 2016	CMPA	No	Consign		Sunny Meadow Farm Inc	005260	103,187	96,996	103,187	96,996
February 3, 2016	March 1, 2016	CMPA	Yes	Consign		Sunny Meadow Farm Inc	005260	103,187	96,996	103,187	96,996
February 9, 2016	March 1, 2016	CMPA	No	Consign		Martin Aaron T/A Sunset Lane Dairy LLC	005242	76,606	72,010	76,606	72,010
February 9, 2016	March 1, 2016	CMPA	Yes	Consign		Martin Aaron T/A Sunset Lane Dairy LLC	005242	76,606	72,010	76,606	72,010
February 9, 2016	March 1, 2016	DFA SE	No	Amend	0302	Gilbert W Horst T/A Union Springs Dairy	004363	132,569	124,615	132,569	124,615
February 9, 2016	March 1, 2016	DFA SE	No	Amend	0302	Horst Galen T/A Union Springs Dairy	004363	132,569	124,615	132,569	124,615
February 26, 2016	March 1, 2016	DFA SE	No	Total Transfer	0303	Brubaker Michael David	003955	88,691	83,370	0	0
February 26, 2016	March 1, 2016	DFA SE	No	Increase	0303	Matthews Farms	004019	157,131	147,703	196,649	184,850
February 26, 2016	March 1, 2016	DFA SE	No	Increase	0303	Blackwater Bend DA Inc	002117	69,302	65,144	118,475	111,367
February 29, 2016	March 1, 2016	DFA SE	No	Total Transfer	0304	Heatwole Dale L-D & D Dairy	002118	57,285	53,848	0	0
February 29, 2016	March 1, 2016	DFA SE	No	Increase	0304	Locust Hill Dairy LLC, T/A Locust Hill Dairy	004528	58,822	55,292	116,107	109,140

#### Virginia State Milk Commission Base Assignment System March 2016

		DFA SE	DFA NE	MDVA	СМРА	Land O'Lakes	Cumberland Valley	Mt. Joy	Established Base Tota
E	stablished 9-month Base	29,989,777	291,648	25,382,970	15,351,732	854,220	266,629	126,403	72,263,37
	105			T					
Order	Distributor	DFA SE	DFA NE	MDVA	СМРА	Land O'Lakes	Cumberland Valley	Mt. Joy	Total Base Assignmen
5	Borden Dairy KY			487,179					487,17
33	Broughton Foods	155,485							155,48
1	Cloverland Greenspring			5,137,387			271,494		5,408,88
1	Crowley Foods	676,756							676,75
1	Cumberland Dairy					222,317			222,31
5	Dairy Fresh	3,295,563		520,182	3,145,729				6,961,47
5	Harris Teeter				1,036,163				1,036,16
5	Homestead Creamery				382,689				382,68
1	HP Hood			1,523,177		200,000			1,723,17
5	Land-O-Sun Spartanburg			857,575					857,57
1	Marva Maid Landover			588,255					588,25
VA	Marva Maid Newport News	2,970,796		2,145,744	1,506,101				6,622,64
5	Mayfield			2,972,225					2,972,22
5 <sup>(t</sup>	Milkco			1,921,527					1,921,52
33	Nestle	365,058							365,05
5	PET Richmond	7,322,539		4,694,182	9,561,191				21,577,91
VA	Potomac Farms			344,484					344,48
7	Saputo Dairy KY	174,943							174,94
1	Saputo Foods NY	469,804							469,80
33	Superior Dairy	1,234,554							1,234,55
1	Swiss Premium Dairy			2,896,751					2,896,75
1	Tuscan Lehigh Dairies	266,444	296,970			447,491		128,710	1,139,61
33	United Dairy	5,339,512							5,339,51
1	Upstate Niagara			184,979					184,97
1	Wawa Dairy			452,552					452,55
5	Westover Dairy	8,170,035							8,170,03
5	White Wave Mt. Crawford			1,119,966					1,119,96
5	Winchester Farms	95,547							95,54
	TOTAL	30,537,036	296,970	25,846,163	15,631,873	869,808	271,494	128,710	73,582,05
	9-month Base Minus Total			0	(0)				(0

141

# Virginia State Milk Commission Base Assignment System March 2016

		Virginia Base	e			
Base Assignable to Virginia Plants:	6,967,124	Percer	ntage of Base Assignable to Virgin	nia Plants:	9.810623%	
		DFA	MDVA	СМРА	ΤΟΤΑ	
Assignable Base:		30,281,425	25,382,970	15,351,732	71,016,12	
Virginia Plant Base Assignment:		2,970,796	2,490,227	1,506,101	6,967,124	
Virginia Plants		DFA	MDVA	CMPA		
Marva Maid Newport News:		2,970,796	2,145,744	1,506,101	6,622,64	
PET Richmond						
Potomac Farms			344,484		344,48	
White Wave Mt. Crawford						
Total		2,970,796	2,490,227	1,506,101	6,967,12	

	DFA	MDVA	СМРА	Land O'Lakes	Cumberland Valley	Mt. Joy	Independen
Base Assigned to Virginia Plants:	2,970,796	2,490,227	1,506,101				
Percent of Total Base Assigned to Virginia Plants (%):	9.63%	9.63%	9.63%				
Base Assigned to Fully Regulated Federal Order Plants:	27,863,209	23,355,935	14,125,773	869,808	271,494	128,710	
Percent of Total Base Assigned to Federal Order Plants (%):	90.37%	90.37%	90.37%	100.00%	100.00%	100.00%	
Total Base Assigned:	30,834,006	25,846,163	15,631,873	869,808	271,494	128,710	
Assigned Base (From Base worksheet):	30,834,006	25,846,163	15,631,873	869,808	271,494	128,710	<u>.</u>
Variance (Total Base Assigned - Assigned Base):							
Base Assigned to Federal Order 1 (%):	5.55%	41.72%		100.00%	100.00%	100.00%	
Base Assigned to Federal Order 5 (%):	61.24%	48.64%	90.37%				
Base Assigned to Federal Order 7 (%):	0.57%						
Base Assigned to Federal Order 33 (%):	23.01%						
Total Base Assigned to Federal Order Plants (%):	90.37%	90.37%	90.37%	100.00%	100.00%	100.00%	

#### Virginia State Milk Commission Producer Base Transfers For Commission Approval: June 16, 2016

The Administrator read and considered the following producer base transfer requests and made the required corrections to monthly processor base assignments:

	-			( Water and a second	Transfer	Party Protect Brands of	License	Previous	Base	Adjusted	Base
Date Received	Effective Date	Date Cooperative	Consigned	Action	tion Producer Name Number		Number	9-Month	3-Month	9-Month	3-Month
March 15, 2016	March 16, 2016	CMPA	Yes	Partial Transfer	0305	Brooks Byron R T/A BR Brooks FM	005136	35,544	33,411	25,544	24,011
March 15, 2016	March 16, 2016	CMPA	No	Increase	0305	Fall Rose Dairy Inc	004418	206,093	193,727	216,093	203,127
March 15, 2016	March 16, 2016	DFA SE	No	Total Transfer	0306	Roudabush RL or Katy	004493	6,570	6,175	0	0
March 15, 2016	March 16, 2016	MDVA-Lanco	No	Increase	0306	Will James L & Sons	004457	28,993	27,253	35,563	33,428

#### Virginia State Milk Commission Base Assignment System March 2016 CORRECTION Transfer #6

	DFA SE	DFA NE	MDVA	СМРА	Land O'Lakes	Cumberland Valley	Mt. Joy		Established Base Total
Established 9-month Base	29,989,777	291,648	25,382,970	15,351,732	854,220	266,629	126,403		72,263,379
Corrected 9-month Base	29,983,207	291,648	25,389,540	15,351,732	854,220	266,629	126,403		72,263,379

Order	Distributor	DFA SE	DFA NE	MDVA	СМРА	Land O'Lakes	Cumberland Valley	Mt. Joy	Total Base Assignment
5	Borden Dairy KY			487,179					487,179
33	Broughton Foods	155,485							155,485
1	Cloverland Greenspring			5,137,387			271,494		5,408,882
1	Crowley Foods	676,756							676,756
1	Cumberland Dairy					222,317			222,317
5	Dairy Fresh	3,295,563		520,182	3,145,729				6,961,474
5	Harris Teeter				1,036,163				1,036,163
5	Homestead Creamery				382,689				382,689
1	HP Hood			1,523,177		200,000			1,723,177
5	Land-O-Sun Spartanburg			857,575					857,575
1	Marva Maid Landover			588,255					588,255
VA	Marva Maid Newport News	2,970,152		2,146,388	1,506,101				6,622,641
5	Mayfield			2,972,225					2,972,225
5	Milkco			1,921,527					1,921,527
33	Nestle	365,058							365,058
5	PET Richmond	7,316,493		4,700,227	9,561,191				21,577,912
VA	Potomac Farms			344,484					344,484
7	Saputo Dairy KY	174,943							174,943
1	Saputo Foods NY	469,804							469,804
33	Superior Dairy	1,234,554							1,234,554
1	Swiss Premium Dairy			2,896,751					2,896,751
1	Tuscan Lehigh Dairies	266,444	296,970			447,491		128,710	1,139,615
33	United Dairy	5,339,512							5,339,512
1	Upstate Niagara			184,979					184,979
1	Wawa Dairy			452,552					452,552
5	Westover Dairy	8,170,035							8,170,035
5	White Wave Mt. Crawford			1,119,966					1,119,966
5	Winchester Farms	95,547							95,547
	TOTAL	30,530,346	296,970	25,852,853	15,631,873	869,808	271,494	128,710	73,582,054

# Virginia State Milk Commission Base Assignment System March 2016

		Virginia Base		
Base Assignable to Virginia Plants:	6,967,124	Percentage of Base Assigr	hable to Virginia Plants:	9.810623%
		DFA ME	оуа смра	τοτα
Assignable Base:	30,274,8	25,389,1	540 15,351,732	71,016,12
Virginia Plant Base Assignment:	2,970,:	152 2,490,	872 1,506,101	6,967,12
Virginia Plants	0	DFA MD	OVA CMPA	
Marva Maid Newport News:	2,970,3	152 2,146,	388 1,506,101	6,622,64
PET Richmond				
Potomac Farms		344,	484	344,48
White Wave Mt. Crawford				
Total	2,970,	152 2,490,	872 1,506,101	6,967,1

	DFA	MDVA	СМРА	Land O'Lakes	Cumberland Valley	Mt. Joy	Independen
Base Assigned to Virginia Plants:	2,970,152	2,490,872	1,506,101				
Percent of Total Base Assigned to Virginia Plants (%):	9.63%	9.63%	9.63%				
Base Assigned to Fully Regulated Federal Order Plants:	27,857,164	23,361,981	14,125,773	869,808	271,494	128,710	
Percent of Total Base Assigned to Federal Order Plants (%):	90.37%	90.37%	90.37%	100.00%	100.00%	100.00%	
Total Base Assigned:	30,827,316	25,852,853	15,631,873	869,808	271,494	128,710	
Assigned Base (From Base worksheet):	30,827,316	25,852,853	15,631,873	869,808	271,494	128,710	
Variance (Total Base Assigned - Assigned Base):			0				
Base Assigned to Federal Order 1 (%):	5.55%	41.71%		100.00%	100.00%	100.00%	
Base Assigned to Federal Order 5 (%):	61.24%	48.66%	90.37%				
Base Assigned to Federal Order 7 (%):	0.57%						
Base Assigned to Federal Order 33 (%):	23.01%						
Total Base Assigned to Federal Order Plants (%):	90.37%	90.37%	90.37%	100.00%	100.00%	100.00%	

#### Virginia State Milk Commission Producer Base Transfers For Commission Approval: June 16, 2016

The Administrator read and considered the following producer base transfer requests and made the required corrections to monthly processor base assignments:

Date Received	Effective Date	Cooperative	Consigned	Action	Transfer	Producer Name	License	Previous	Base	Adjusted	Base
Date Neceweu	Effective Date	cooperative	Consigned	ACUUII	Number	Producer Name	Number	9-Month	3-Month	9-Month	3-Month
April 5, 2016	April 1, 2016	MDVA	Yes	Салсеі	227	Musselman H Wayne	004307	10,109	9,503	0	0
April 5, 2016	April 1, 2016	MDVA	Yes	Increase		Pugh Carl E & Son, T/A Carl Pugh & Son	002905	48,393	45,489	58,502	54,992
April 5, 2016	April 1, 2016	MDVA	Yes	Cancel		King Simeon B Jr & Mary H	005106	12,042	11,320	0	0
April 5, 2016	April 1, 2016	MDVA	Yes	Increase		Knab David A & Genee G	004828	12,415	11,670	24,457	22,990
April 5, 2016	April 1, 2016	MDVA	Yes	Cancel		Martin Isaac E/Diane M	004193	11,444	10,757	0	0
April 5, 2016	April 1, 2016	MDVA	Yes	Increase	222	Doody David F/Carole L	003828	14,859	13,967	26,303	24,724
April 5, 2016	April 1, 2016	MDVA	Yes	Cancel		Muller Thomas H/Ethel	004200	11,664	10,964	0	0
April 5, 2016	April 1, 2016	MDVA	Yes	Issue	-	Muller Thomas Jr	005268	0	0	11,664	10,964
April 5, 2016	April 1, 2016	MDVA	Yes	Cancel	-	Gordon Kenneth L/Eunice R	004707	9,925	9,329	0	C
April 5, 2016	April 1, 2016	MDVA	Yes	Issue	<b>77</b> /2	Gordon Jacob L	005269	0	D	9,925	9,329
April 5, 2016	April 1, 2016	MDVA	Yes	Cancel	-	Meck E David/Barbara A	003879	18,830	17,700	0	0
April 5, 2016	April 1, 2016	MDVA	Yes	Issue		Meck E Christopher	005270	0	0	18,830	17,700
April 5, 2016	April 1, 2016	MDVA	Yes	Cancel	-	Smucker Benuel M/Lavina S	005141	29,370	27,608	0	0
April 5, 2016	April 1, 2016	MDVA	Yes	Issue	-	Smucker Benuel M Jr	005267	0	0	29,370	27,608
March 17, 2016	April 1, 2016	DFA SE	No	Total Transfer	0402	Cherry Dale FM Inc	001052	56,475	53,087	0	0
March 17, 2016	April 1, 2016	DFA SE	No	Increase	0402	Hodges View Farm LLC	005226	16,137	15,168	72,612	68,255
March 18, 2016	April 1, 2016	CMPA	Yes	Partial Transfer	0403	Evergreen Ridge Dairy LLC	004717	576,126	541,559	566,634	532,637
March 18, 2016	April 1, 2016	CMPA	Yes	Increase	0403	Barker Phillip R. Sr T/A Barker's Dairy	005203	12,004	11,284	21,496	20,206
March 23, 2016	April 1, 2016	CMPA	No	Amend	0404	Twin Oaks Dairy FM LLC	003562	289,503	272,133	289,503	272,133
March 23, 2016	April 1, 2016	CMPA	No	Amend	0404	Twin Oaks Dairy FM LLC, James Douglas Brown	003562	289,503	272,133	289,503	272,133

#### Virginia State Milk Commission Base Assignment System April 2016

MDVA CMPA Land O'Lakes Cumberland Mt. Joy Valley	Established Base Tot
25,389,540 15,351,732 854,220 266,629 126,403	72,263,37
MDVA CMPA Land O'Lakes Cumberland Mt. Joy	Total Base Assignme
Valley	
523,064	523,06
	159,35
5,349,460 262,737	5,612,19
	619,63
214,768	214,76
522,643 3,160,613	6,994,43
948,770	948,7
371,048	371,04
1,397,445 200,000	1,597,44
924,960	924,91
356,953	356,9
2,208,822 1,563,042	6,854,3
2,973,903	2,973,9
2,020,154	2,020,1
	478,6
3,927,360 9,084,146	19,710,2
376,224	376,2
	166,9
	447,4
	1,159,2
2,774,941	2,774,9
426,981 124,558	1,182,0
	5,410,3
186,881	186,8
421,060	421,0
	7,604,5
1,055,020	1,055,0
	63,6
25,018,890 15,127,619 841,750 262,737 124,558	71,208,4

.

# Virginia State Milk Commission Base Assignment System April 2016

	Virginia Base	2			
7,230,533	Percen	tage of Base Assignable to Virgi	nia Plants:	10.181537%	
	DFA	MDVA	СМРА	τοτΑ	
	30,274,855	25,389,540	15,351,732	71,016,12	
	3,082,446	2,585,045	1,563,042	7,230,53	
	DFA	MDVA	СМРА		
	3,082,446	2,208,822	1,563,042	6,854,31	
		376,224		376,22	
	2 082 446	2 595 045	1 562 042	7,230,5	
	7,230,533	7,230,533 Percen DFA 30,274,855 3,082,446 DFA	7,230,533         Percentage of Base Assignable to Virgin           DFA         MDVA           30,274,855         25,389,540           3,082,446         2,585,045           DFA         MDVA           3,082,446         2,208,822           3,082,446         376,224	7,230,533         Percentage of Base Assignable to Virginia Plants:           DFA         MDVA         CMPA           30,274,855         25,389,540         15,351,732           3,082,446         2,585,045         1,563,042           DFA         MDVA         CMPA           3,082,446         2,208,822         1,563,042           3,082,446         2,208,822         1,563,042           3,082,446         376,224         376,224	

	DFA	MDVA	СМРА	Land O'Lakes	Cumberland Valley	Mt. Joy	Independer
Base Assigned to Virginia Plants:	3,082,446	2,585,045	1,563,042				
Percent of Total Base Assigned to Virginia Plants (%):	10.33%	10.33%	10.33%				
Base Assigned to Fully Regulated Federal Order Plants:	26,750,441	22,433,844	13,564,577	841,750	262,737	124,558	
Percent of Total Base Assigned to Federal Order Plants (%):	89.67%	89.67%	89.67%	100.00%	100.00%	100.00%	
Total Base Assigned:	29,832,886	25,018,890	15,127,619	841,750	262,737	124,558	
Assigned Base (From Base worksheet):	29,832,886	25,018,890	15,127,619	841,750	262,737	124,558	
Variance (Total Base Assigned - Assigned Base):		0					
Base Assigned to Federal Order 1 (%):	5.69%	41.92%		100.00%	100.00%	100.00%	
Base Assigned to Federal Order 5 (%):	59.26%	47.75%	89.67%				
Base Assigned to Federal Order 7 (%):	0.56%						
Base Assigned to Federal Order 33 (%):	24.16%						
Total Base Assigned to Federal Order Plants (%):	89.67%	89.67%	89.67%	100.00%	100.00%	100.00%	

## Page 16 of 29

#### Virginia State Milk Commission Producer Base Transfers For Commission Approval: June 16, 2016

The Administrator read and considered the following producer base transfer requests and made the required corrections to monthly processor base assignments:

Data Deschood	Effective Date	tive Date Cooperative	Constant	Consigned Action		Transfer Producer Name		Previous Base		Adjusted Base	
Date Received	Effective Date	Cooperative	Consigned	Action	Number	Producer Name	Number	9-Month	3-Month	9-Month	3-Month
March 31, 2016	April 1, 2016	MDVA	No	Partial Transfer	0405	Mole Hill Dairy LLC	004476	30,852	29,001	12,352	11,611
March 31, 2016	April 1, 2016	CMPA	No	Increase	0405	Beery Joseph M, T/A Rocky Run Farm	004430	72,139	67,811	90,639	85,201
April 13, 2016	April 16, 2016	DFA SE	No	Total Transfer	0406	Weaver Brothers	004552	23,714	22,292	0	0
April 13, 2016	April 16, 2016	MDVA-Lanco	No	Increase	0406	Will James L & Sons	004467	35,563	33,428	59,277	55,720
April 15, 2016	April 16, 2016	DFA SE	No	Total Transfer	0407	Swope Farm	004354	17,823	16,754	0	0
April 15, 2016	April 16, 2016	DFA SE	No	Increase	0407	Cedar Ridge Dairy Inc	004393	207,574	195,120	225,397	211,874

## Virginia State Milk Commission Base Assignment System April 2016 CORRECTION 5 & 6 Agg

	DFA SE	DFA NE	MDVA	СМРА	Land O'Lakes	Cumberland Valley	Mt. Iov		Established Base Total
Established 9-month Base	29,983,207	291,648	25,389,540	15,351,732	854,220	266,629	126,403		72,263,379
Corrected 9-month Base	29,959,493	291,648	25,394,754	15,370,232	854,220	266,629	126,403		72,263,379

Ordei	Distributor	DFA SE	DFA NE	MDVA	СМРА	Land O'Lakes	Cumberland Valley	Mt. Joy		Total Base Assignment
5	Borden Dairy KY			523,064						523,064
33	Broughton Foods	159,395								159,395
1	Cloverland Greenspring			5,349,460			262,737			5,612,197
1	Crowley Foods	619,611								619,611
1	Cumberland Dairy					214,768				214,768
5	Dairy Fresh	3,311,156		522,643	3,160,613					6,994,412
5	Harris Teeter				948,770					948,770
5	Homestead Creamery				371,048					371,048
1	HP Hood			1,397,445		200,000				1,597,445
5	Land-O-Sun Spartanburg			924,960						924,960
1	Marva Maid Landover			356,953						356,953
VA	Marva Maid Newport News	3,080,031		2,209,353	1,564,926					6,854,310
5	Mayfield			2,973,903						2,973,903
5	Milkco			2,020,154						2,020,154
33	Nestle	478,699								478,699
5	PET Richmond	6,677,819		3,931,967	9,100,493					19,710,279
VA	Potomac Farms			376,224						376,224
7	Saputo Dairy KY	166,958								166,958
1	Saputo Foods NY	447,454								447,454
33	Superior Dairy	1,159,292								1,159,292
1	Swiss Premium Dairy			2,774,941						2,774,941
1	Tuscan Lehigh Dairies	343,072	287,390			426,981		124,558	x	1,182,001
33	United Dairy	5,410,361								5,410,361
1	Upstate Niagara			186,881						186,881
1	Wawa Dairy			421,060						421,060
5	Westover Dairy	7,604,584								7,604,584
5	White Wave Mt. Crawford			1,055,020						1,055,020
5	Winchester Farms	63,696								63,696
	TOTAL	29,522,128	287,390	25,024,028	15,145,849	841,750	262,737	124,558		71,208,439

# Virginia State Milk Commission Base Assignment System April 2016

		Virginia Bas	e			
Base Assignable to Virginia Plants:	7,230,533	Perce	ntage of Base Assignable to Virgi	nia Plants:	10.181537%	
		DFA	MDVA	СМРА	ΤΟΤΑ	
Assignable Base:		30,251,141	25,394,754	15,370,232	71,016,127	
Virginia Plant Base Assignment:		3,080,031	2,585,576	1,564,926	7,230,533	
Virginia Plants		DFA	MDVA	СМРА		
Marva Maid Newport News:		3,080,031	2,209,353	1,564,926	6,854,31	
PET Richmond						
Potomac Farms			376,224		376,22	
White Wave Mt. Crawford						
Total		3,080,031	2,585,576	1,564,926	7,230,53	

	DFA	MDVA	СМРА	Land O'Lakes	Cumberland Valley	Mt. Joy	Independent
Base Assigned to Virginia Plants:	3,080,031	2,585,576	1,564,926				
Percent of Total Base Assigned to Virginia Plants (%):	10.33%	10.33%	10.33%				
Base Assigned to Fully Regulated Federal Order Plants:	26,729,487	22,438,451	13,580,923	841,750	262,737	124,558	
Percent of Total Base Assigned to Federal Order Plants (%):	89.67%	89.67%	89.67%	100.00%	100.00%	100.00%	
Total Base Assigned:	29,809,519	25,024,028	15,145,849	841,750	262,737	124,558	
Assigned Base (From Base worksheet):	29,809,519	25,024,028	15,145,849	841,750	262,737	124,558	
Variance (Total Base Assigned - Assigned Base):	0			<u>5</u>		-	
Base Assigned to Federal Order 1 (%):	5.69%	41.91%		100.00%	100.00%	100.00%	
Base Assigned to Federal Order 5 (%):	59.23%	47.76%	89.67%				
Base Assigned to Federal Order 7 (%):	0.56%						
Base Assigned to Federal Order 33 (%):	24.18%						
Total Base Assigned to Federal Order Plants (%):	89.67%	89.67%	89.67%	100.00%	100.00%	100.00%	

## Page 19 of 29

## Virginia State Milk Commission Base Assignment System May 2016

	DFA SE	DFA NE	MDVA	СМРА	Land O'Lakes	Cumberland Valley	Mt lov		Established Base Total
Established 9-month Base	29,959,493	291,648	25,394,754	15,370,232	854,220	266,629	126,403		72,263,379

Orde	Distributor	DFA SE	DFA NE	MDVA	СМРА	Land O'Lakes	Cumberland Valley	Mt. Joy	Total Base Assignment
5	Borden Dairy KY			563,192					563,192
33	Broughton Foods	195,244							195,244
1	Cloverland Greenspring			5,196,341			271,494		5,467,835
1	Crowley Foods	650,974							650,974
1	Cumberland Dairy					232,824			232,824
5	Dairy Fresh	3,644,335		575,233	3,478,644				7,698,211
5	Harris Teeter				899,544				899,544
5	Homestead Creamery				331,996				331,996
1	HP Hood			1,558,487		200,000			1,758,487
5	Land-O-Sun Spartanburg			947,503					947,503
1	Marva Maid Landover			516,208					516,208
VA	Marva Maid Newport News	3,063,970		2,172,634	1,556,765				6,793,369
5	Mayfield			2,927,416					2,927,416
5	Milkco			2,068,897					2,068,897
33	Nestle	392,062							392,062
5	PET Richmond	7,139,340		4,378,998	9,383,762				20,902,100
VA	Potomac Farms			399,459					399,459
7	Saputo Dairy KY	254,259							254,259
1	Saputo Foods NY	444,333							444,333
33	Superior Dairy	1,256,113							1,256,113
1	Swiss Premium Dairy			2,829,709					2,829,709
1	Tuscan Lehigh Dairies	376,464	296,970			436,984		128,710	1,239,128
33	United Dairy	5,257,957							5,257,957
1	Upstate Niagara			171,516					- 171,516
1	Wawa Dairy			445,671					445,671
5	Westover Dairy	7,773,222							7,773,222
5	White Wave Mt. Crawford			1,106,900					1,106,900
5	Winchester Farms	57,925							57,925
	TOTAL	30,506,199	296,970	25,858,162	15,650,711	869,808	271,494	128,710	73,582,054

# Virginia State Milk Commission Base Assignment System May 2016

		Virginia Ba	se			
Base Assignable to Virginia Plants:	7,192,828	Perce	ntage of Base Assignable to Virg	ginia Plants:	10.128443%	
		DFA	MDVA	СМРА	ΤΟΤΑΙ	
Assignable Base:		30,251,141	25,394,754	15,370,232	71,016,127	
Virginia Plant Base Assignment:		3,063,970	2,572,093	1,556,765	7,192,828	
Virginia Plants		DFA	MDVA	СМРА		
Marva Maid Newport News:		3,063,970	2,172,634	1,556,765	6,793,369	
PET Richmond						
Potomac Farms			399,459		399,459	
White Wave Mt. Crawford						
Total		3,063,970	2,572,093	1,556,765	7,192,828	

	DFA	MDVA	СМРА	Land O'Lakes	Cumberland Valley	Mt. Joy	Independen
Base Assigned to Virginia Plants:	3,063,970	2,572,093	1,556,765				
Percent of Total Base Assigned to Virginia Plants (%):	9.95%	9.95%	9.95%				
Base Assigned to Fully Regulated Federal Order Plants:	27,739,199	23,286,069	14,093,945	869,808	271,494	128,710	
Percent of Total Base Assigned to Federal Order Plants (%):	90.05%	90.05%	90.05%	100.00%	100.00%	100.00%	
Total Base Assigned:	30,803,169	25,858,162	15,650,711	869,808	271,494	128,710	
Assigned Base (From Base worksheet):	30,803,169	25,858,162	15,650,711	869,808	271,494	128,710	
Variance (Total Base Assigned - Assigned Base):			-				-
Base Assigned to Federal Order 1 (%):	5.74%	41.45%		100.00%	100.00%	100.00%	
Base Assigned to Federal Order 5 (%):	60.43%	48.60%	90.05%				
Base Assigned to Federal Order 7 (%):	0.83%						
Base Assigned to Federal Order 33 (%):	23.05%						
Total Base Assigned to Federal Order Plants (%):	90.05%	90.05%	90.05%	100.00%	100.00%	100.00%	

#### Virginia State Milk Commission Producer Base Transfers For Commission Approval: June 16, 2016

The Administrator read and considered the following producer base transfer requests and made the required corrections to monthly processor base assignments:

\*The 30,000 lbs of 9-month base and 28,200 lbs of 3-month base acquired by the partnership of Whitaker Paul B & Michael B. were purchased by Michael B. Whitaker. Should the partnership be dissolved, Michael B. Whitaker would retain ownership of this base. Therefore, base for the partnership is apportioned as follows: Paul B Whitaker -- 9-month Base: 244,741 lbs, 3-month Base: 230,056 lbs ; Michael B Whitaker -- 9-month Base: 112,000 lbs, 3-month Base: 105,280 lbs.

Date Received	Effective Date	Cooperative	Consigned	Action	Transfer	Draducer Name	License	se <u>Previous Base</u>		Adjusted Base	
Date Received	Effective Date	Cooperative	Consigned	Action	Number	Producer Name	Number	9-Month	3-Month	9-Month	3-Month
May 6, 2016	May 1, 2016	DFA SE	No	Amend		Pleasant View Farms #2	004702	200,907	188,853	200,907	188,853
May 6, 2016	May 1, 2016	DFA NE	No	Amend		Pleasant View Farms #2	004702	200,907	188,853	200,907	188,853
May 10, 2016	May 1, 2016	DFA SE	Yes	Total Transfer	1	Rock Mary H	002931	75,049	70,546	0	0
May 10, 2016	May 1, 2016	DFA SE	Yes	Increase		New Generation Dairy	005214	1,396,697	1,312,895	1,471,746	1,383,441
April 27, 2016	May 1, 2016	DFA SE	No	Partial Transfer	0502	Hodges View Farm LLC	005226	72,612	68,255	16,137	15,168
April 27, 2016	May 1, 2016	Mt. Joy	No	Issue	0502	Nolt Delton L &/Or Maria S	005271	0	0	56,475	53,087
April 27, 2016	May 1, 2016	DFA SE	No	Partial Transfer	0503	Stanley Thomas E & Sons	001276	267,473	251,424	198,838	186,907
April 27, 2016	May 1, 2016	Mt. Joy	No	Increase	0503	Nolt Delton L &/Or Maria S	005271	56,475	53,087	125,110	117,604
April 28, 2016	May 1, 2016	DFA SE	No	Partial Transfer	0504	Retreat Dairy FM-CW/KH Green	000991	74,456	69,989	44,456	41,789
April 28, 2016	May 1, 2016	DFA SE	No	Increase	0504	Cedar Ridge Dairy Inc	004393	225,397	211,874	250,397	235,374
April 28, 2016	May 1, 2016	DFA SE	No	Increase	0504	Heatwole Luke E	004991	190,267	178,851	195,267	183,551
April 28, 2016	May 1, 2016	DFA SE	No	Total Transfer	0505	Taylor Dr L T	004869	56,952	53,535	0	0
April 28, 2016	May 1, 2016	DFA SE	No	Increase	0505	Heatwole Luke E	004991	195,267	183,551	215,267	202,351
April 28, 2016	May 1, 2016	DFA SE	No	Increase	0505	Homestead Valley Farm LLC	004939	164,234	154,380	176,186	165,615
April 28, 2016	May 1, 2016	DFA SE	No	Increase	0505	West-Rock Dairy LLC	000794	118,510	111,400	143,510	134,900
April 30, 2016	May 1, 2016	CMPA	Yes	Partial Transfer	0506	Evergreen Ridge Dairy LLC	004717	566,634	532,637	516,634	485,637
April 30, 2016	May 1, 2016	CMPA	No	Increase	0506	Waller Farms Inc	001379	402,345	378,204	422,345	397,004
April 30, 2016	May 1, 2016	CMPA	No	Increase	0506	Whitaker Paul B & Michael B.*	001434	326,741	307,136	356,741	335,336
April 30, 2016	May 1, 2016	CMPA	Yes	Partial Transfer	0507	Evergreen Ridge Dairy LLC	004717	516,634	485,637	503,627	473,410
April 30, 2016	May 1, 2016	CMPA	No	Increase	0507	Greenmount Dairy LLC	004499	242,993	228,413	256,000	240,640

## Virginia State Milk Commission Base Assignment System May 2016 CORRECTION Transfer A, #2 & #3

	DFA SE	DFA NE	MDVA	СМРА	Land O'Lakes	Cumberland Valley	Mt. Iov		Established Base Total
Established 9-month Base	29,959,493	291,648	25,394,754	15,370,232	854,220	266,629	126,403		72,263,379
Corrected 9-month Base	29,633,476	492,555	25,394,754	15,370,232	854,220	266,629	251,513		72,263,379

Ordei	Distributor	DFA SE	DFA NE	MDVA	СМРА	Land O'Lakes	Cumberland Valley	Mt. Joy		Total Base Assignment
5	Borden Dairy KY			563,192						563,192
33	Broughton Foods	195,244								195,244
1	Cloverland Greenspring			5,196,341			271,494			5,467,835
1	Crowley Foods	650,974								650,974
1	Cumberland Dairy					232,824				232,824
5	Dairy Fresh	3,644,335		575,233	3,478,644					7,698,211
5	Harris Teeter				899,544					899,544
5	Homestead Creamery				331,996					331,996
1	HP Hood			1,558,487		200,000				1,758,487
5	Land-O-Sun Spartanburg			947,503						947,503
1	Marva Maid Landover			516,208						516,208
VA	Marva Maid Newport News	3,056,683		2,177,173	1,559,513					6,793,369
5	Mayfield			2,927,416						2,927,416
5	Milkco			2,068,897						2,068,897
33	Nestle	392,062								392,062
5	PET Richmond	7,146,627		4,374,458	9,381,015					20,902,100
VA	Potomac Farms			399,459						399,459
7	Saputo Dairy KY	254,259								254,259
1	Saputo Foods NY	444,333								444,333
33	Superior Dairy	1,256,113								1,256,113
1	Swiss Premium Dairy			2,829,709						2,829,709
1	Tuscan Lehigh Dairies	44,498	501,543			436,984		256,103		1,239,128
33	United Dairy	5,257,957				,				5,257,957
1	Upstate Niagara			171,516						171,516
1	Wawa Dairy			445,671						445,671
5	Westover Dairy	7,773,222		,						7,773,222
5	White Wave Mt. Crawford	.,		1,106,900						1,106,900
5	Winchester Farms	57,925		_,,						57,925
_	TOTAL	30,174,233	501,543	25,858,162	15,650,711	869,808	271,494	256,103		73,582,054

# Virginia State Milk Commission Base Assignment System May 2016

	Virginia Base											
Base Assignable to Virginia Plants:	7,192,828	Percen	tage of Base Assignable to Virgir	nia Plants:	10.146318%							
		DFA	MDVA	СМРА	ΤΟΤΑ							
Assignable Base:		30,126,031	25,394,754	15,370,232	70,891,01							
Virginia Plant Base Assignment:		3,056,683	2,576,633	1,559,513	7,192,82							
Virginia Plants		DFA	MDVA	СМРА								
Marva Maid Newport News:		3,056,683	2,177,173	1,559,513	6,793,36							
PET Richmond												
Potomac Farms			399,459		399,45							
White Wave Mt. Crawford												
Total		3,056,683	2,576,633	1,559,513	7,192,82							

	DFA	MDVA	СМРА	Land O'Lakes	Cumberland Valley	Mt. Joy	Independen
Base Assigned to Virginia Plants:	3,056,683	2,576,633	1,559,513				
Percent of Total Base Assigned to Virginia Plants (%):	9.96%	9.96%	9.96%				
Base Assigned to Fully Regulated Federal Order Plants:	27,619,093	23,281,529	14,091,198	869,808	271,494	256,103	
Percent of Total Base Assigned to Federal Order Plants (%):	90.04%	90.04%	90.04%	100.00%	100.00%	100.00%	
Total Base Assigned:	30,675,776	25,858,162	15,650,711	869,808	271,494	256,103	
Assigned Base (From Base worksheet):	30,675,776	25,858,162	15,650,711	869,808	271,494	256,103	
Variance (Total Base Assigned - Assigned Base):		0					
Base Assigned to Federal Order 1 (%):	5.35%	41.45%		100.00%	100.00%	100.00%	
Base Assigned to Federal Order 5 (%):	60.71%	48.59%	90.04%				
Base Assigned to Federal Order 7 (%):	0.83%						
Base Assigned to Federal Order 33 (%):	23.15%						
Total Base Assigned to Federal Order Plants (%):	90.04%	90.04%	90.04%	100.00%	100.00%	100.00%	

## Virginia State Milk Commission Base Assignment System June 2016

		DFA SE	DFA NE	MDVA	СМРА	Land O'Lakes	Cumberland Valley	Mt. Joy	Established Base Total
Es	tablished 3-month Base	27,855,467	463,002	23,871,069	14,448,018	802,967	250,631	236,422	67,927,576
Order	Distributor	DFA SE	DFA NE	MDVA	СМРА	Land O'Lakes	Cumberland Valley	Mt. Joy	Total Base Assignment
				387,415					387,415
	Borden Dairy KY	159,791		507,120					159,791
	Broughton Foods	159,791		3,359,058			245,183		3,604,241
	Cloverland Farms Dairy	CO1 022		3,333,030					601,833
_	Crowley Foods	601,833				224,633			224,633
	Cumberland Dairy	2.050.074		467,053	2,824,444				6,250,472
	Dairy Fresh	2,958,974		407,000	909,989			14	909,989
-	Harris Teeter				407,340				407,340
-	Homestead Creamery			1,376,266	407,540	200,000			1,576,260
	HP Hood			477,924					477,924
-	Land-O-Sun Spartanburg			501,475					501,47
_	Marva Maid Landover				1,762,012				7,737,09
	Marva Maid Newport News	3,453,586		2,521,495	1,702,012				2,790,80
	Mayfield			2,790,807					2,026,35
5	Milkco			2,026,356					388,85
33	Nestle	388,855		4 740 507	8,230,147				17,853,73
5	PET Richmond	4,882,997		4,740,587	8,250,147				389,70
VA	Potomac Farms			389,708					298,98
7	Saputo Dairy KY	298,985							407,22
1	Saputo Foods NY	407,227							1,187,09
33	Superior Dairy	1,187,091							2,747,39
1	Swiss Premium Dairy			2,747,396		360,878		231,283	1,055,04
1	Tuscan Lehigh Dairies	9,950	452,936			500,070		201,200	5,325,36
33	United Dairy	5,325,361							172,89
1	Upstate Niagara			172,894					388,62
1	Wawa Dairy			388,627					7,528,76
5	Westover Dairy	7,528,765							1,005,07
5	White Wave Mt. Crawford			1,005,073					46,49
5	Winchester Farms	46,498				705 544	245,183	231,283	66,450,89
	TOTAL	27,249,914	452,936	23,352,132	14,133,931	785,511	245,185	232,203	

3-month Base Minus Total

## Virginia State Milk Commission Base Assignment System June 2016

		Virginia Bas	ie			
Base Assignable to Virginia Plants:	8,126,801	Perce	ntage of Base Assignable to Virgi	nia Plants:	12.195526%	
		DFA	MDVA	СМРА	ΤΟΤΑ	
Assignable Base:		28,318,469	23,871,069	14,448,018	66,637,55	
Virginia Plant Base Assignment:		3,453,586	2,911,202	1,762,012	8,126,80	
Virginia Plants		DFA	MDVA	СМРА		
Marva Maid Newport News:		3,453,586	2,521,495	1,762,012	7,737,09	
PET Richmond						
Potomac Farms			389,708		389,70	
White Wave Mt. Crawford						
Total		3,453,586	2,911,202	1,762,012	8,126,80	

	DFA	MDVA	СМРА	Land O'Lakes	Cumberland Valley	Mt. Joy	Independen
Base Assigned to Virginia Plants:	3,453,586	2,911,202	1,762,012				
Percent of Total Base Assigned to Virginia Plants (%):	12.47%	12.47%	12.47%				
Base Assigned to Fully Regulated Federal Order Plants:	24,249,264	20,440,930	12,371,919	785,511	245,183	231,283	
Percent of Total Base Assigned to Federal Order Plants (%):	87.53%	87.53%	87.53%	100.00%	100.00%	100.00%	
Total Base Assigned:	27,702,850	23,352,132	14,133,931	785,511	245,183	231,283	
Assigned Base (From Base worksheet):	27,702,850	23,352,132	14,133,931	785,511	245,183	231,283	
Variance (Total Base Assigned - Assigned Base):				-			
Base Assigned to Federal Order 1 (%):	5.31%	36.60%		100.00%	100.00%	100.00%	
Base Assigned to Federal Order 5 (%):	55.65%	50.94%	87.53%				
Base Assigned to Federal Order 7 (%):	1.08%						
Base Assigned to Federal Order 33 (%):	25.49%						
Total Base Assigned to Federal Order Plants (%):	87.53%	87.53%	87.53%	100.00%	100.00%	100.00%	

#### Virginia State Milk Commission Producer Base Transfers For Commission Approval: June 16, 2016

The Administrator read and considered the following producer base transfer requests and made the required corrections to monthly processor base assignments:

					Transfer		License	Previous	Base	Adjusted	Base
Date Received	Effective Date	Cooperative	Consigned	Action	Number	Próducer Name	Number	9-Month	3-Month	9-Month	3-Month
May 17, 2016	June 1, 2016	DFA SE	No	Partial Transfer	0602	Stevens Warren L & Son Inc	001281	298,746	280,821	248,746	233,821
May 17, 2016	June 1, 2016	MDVA	No	Increase	0602	Smiley Jane A T/A Bervalon Farm	004878	189,839	178,448	239,839	225,448
May 24, 2016	June 1, 2016	MDVA	Yes	Cancel	: <del>84</del>	North View Fms Inc	003973	38,991	36,652	0	0
May 24, 2016	June 1, 2016	MDVA	Yes	Increase	22	Lepter Farms Inc	003942	35,267	33,151	74,258	69,803
May 24, 2016	June 1, 2016	MDVA	Yes	Cancel		Riggs C Larry/Judy W	004115	11,902	11,188	0	0
May 24, 2016	June 1, 2016	MDVA	Yes	Increase		Showalter, Vera A/Lee Roy & Hensley Anna Mary	001224	11,826	11,117	23,728	22,305
May 24, 2016	June 1, 2016	DFA SE	No	Partial Transfer	0603	Rhodes Owen L	004536	100,352	94,331	50,352	47,331
May 24, 2016	June 1, 2016	MDVA-Lanco	No	Issue	0603	Dean & Sheldon Wenger T/A Spring Creek Farm	005272	0	0	50,000	47,000
May 31, 2016	June 1, 2016	DFA SE	No	Total Transfer	0604	Beiler Allen T/A Mountain View	000095	67,680	63,619	0	0
May 31, 2016	June 1, 2016	DFA SE	Yes	Increase	0604	New Generation Dairy	005214	1,471,746	1,383,441	1,539,426	1,447,060
June 7, 2016	June 16, 2016	CMPA	Yes	Total Transfer-	0605	Shank Lois E	003117	162,489	152,740	0	0
June 7, 2016	June 16, 2016	DFA SE	No	Increase	0605	Wenger Gerald S	004434	10,616	9,979	65,616	61,679
June 7, 2016	June 16, 2016	DFA SE	No	Issue	0605	Beiler Dairy Farm LLC	005273	0	0	5,625	5,288
June 7, 2016	June 16, 2016	DFA SE	Yes	Increase	0605	New Generation Dairy	005214	1,539,426	1,447,060	1,641,290	1,542,812

## Virginia State Milk Commission Base Assignment System June 2016 CORRECTION Transfers #2, #3 & #5

		DFA SE	DFA NE	MDVA	СМРА	Land O'Lakes	Cumberland Valley	Mt. Joy	Established Base To
	Established 3-month Base	27,855,467	463,002	23,871,069	14,448,018	802,967	250,631	236,422	67,927,5
	Corrected 3-month Base	27,837,837	463,002	23,965,069	14,371,648	802,967	250,631	236,422	67,927,5
_	T T								
Ordei	Distributor	DFA SE	DFA NE	MDVA	СМРА	Land O'Lakes	Cumberland Valley	Mt. Joy	Total Base Assignme
5	Borden Dairy KY			387,415					387,4
33	Broughton Foods	159,791							159,7
1	Cloverland Farms Dairy			3,359,058			245,183		3,604,2
1	Crowley Foods	601,833							601,8
1	Cumberland Dairy					224,633			224,6
5	Dairy Fresh	2,958,974		467,053	2,824,444				6,250,4
5	Harris Teeter				909,989				909,9
5	Homestead Creamery				407,340				407,3
1	HP Hood			1,376,266		200,000			1,576,2
5	Land-O-Sun Spartanburg			477,924					477,9
1	Marva Maid Landover			501,475					501,4
VA	Marva Maid Newport News	3,451,436		2,532,958	1,752,698				7,737,0
5	Mayfield			2,790,807					2,790,8
5	Milkco			2,026,356					2,026,3
33	Nestle	388,855							388,8
5	PET Richmond	4,867,900		4,821,080	8,164,751				17,853,7
VA	Potomac Farms			389,708					389,7
7	Saputo Dairy KY	298,985							298,9
1	Saputo Foods NY	407,227							407,2
33	Superior Dairy	1,187,091							1,187,0
1	Swiss Premium Dairy			2,747,396					2,747,3
1	Tuscan Lehigh Dairies	9,950	452,936			360,878		231,283	1,055,0
33	United Dairy	5,325,361							5,325,3
1	Upstate Niagara			172,894					172,8
1	Wawa Dairy			388,627					388,6
5	Westover Dairy	7,528,765							7,528,7
5	White Wave Mt. Crawford			1,005,073					1,005,0
5	Winchester Farms	46,498							46,4
	TOTAL	27,232,667	452,936	23,444,089	14,059,221	785,511	245,183	231,283	66,450,8

## Virginia State Milk Commission Base Assignment System June 2016

		Virginia Base				
Base Assignable to Virginia Plants:	8,126,801	Percentage of Base Assignab	Percentage of Base Assignable to Virginia Plants:			
		DFA MDVA	СМРА	τοτα		
Assignable Base:	28,300,	,839 23,965,069	14,371,648	66,637,55		
Virginia Plant Base Assignment:	3,451,	,436 2,922,666	1,752,698	8,126,80		
Virginia Plants		DFA MDVA	СМРА			
Marva Maid Newport News:	3,451,	,436 2,532,958	1,752,698	7,737,09		
PET Richmond						
Potomac Farms		389,708		389,70		
White Wave Mt. Crawford						
Total	3,451,	,436 2,922,666	1,752,698	8,126,80		

	DFA	MDVA	СМРА	Land O'Lakes	Cumberland Valley	Mt. Joy	Independen
Base Assigned to Virginia Plants:	3,451,436	2,922,666	1,752,698				
Percent of Total Base Assigned to Virginia Plants (%):	12.47%	12.47%	12.47%				
Base Assigned to Fully Regulated Federal Order Plants:	24,234,167	20,521,423	12,306,523	785,511	245,183	231,283	
Percent of Total Base Assigned to Federal Order Plants (%):	87.53%	87.53%	87.53%	100.00%	100.00%	100.00%	
Total Base Assigned:	27,685,603	23,444,089	14,059,221	785,511	245,183	231,283	
Assigned Base (From Base worksheet):	27,685,603	23,444,089	14,059,221	785,511	245,183	231,283	
- Variance (Total Base Assigned - Assigned Base):	- 0						
Base Assigned to Federal Order 1 (%):	5.32%	36.45%		100.00%	100.00%	100.00%	
Base Assigned to Federal Order 5 (%):	55.63%	51.08%	87.53%				
Base Assigned to Federal Order 7 (%):	1.08%						
Base Assigned to Federal Order 33 (%):	25.50%						
Total Base Assigned to Federal Order Plants (%):	87.53%	87.53%	87.53%	100.00%	100.00%	100.00%	

The next Commission meeting date was scheduled for September 21, 2016 at 1:30 p.m., at the Virginia Department of Forestry in Charlottesville, VA 22903.

Anit in Chairperson

Administrator